**Q1.**An uncharged 4.7 nF capacitor is connected to a 1.5 V supply and becomes fully charged.

How many electrons are transferred to the negative plate of the capacitor during this charging process?

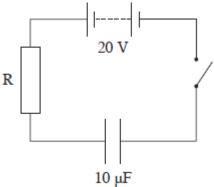
## $\textbf{A} \qquad 2.2\times 10^{10}$

- **B**  $3.3 \times 10^{10}$
- $\textbf{C} \qquad 4.4 \times 10^{10}$
- **D**  $8.8 \times 10^{10}$

(Total 1 mark)

- **Q2.**When fully charged the 2.0 mF capacitor used as a backup for a memory unit has a potential difference of 5.0 V across it. The capacitor is required to supply a constant current of 1.0  $\mu$ A and can be used until the potential difference across it falls by 10%. For how long can the capacitor be used before it must be recharged?
  - **A** 10 s
  - **B** 100 s
  - **C** 200 s
  - **D** 1000 s

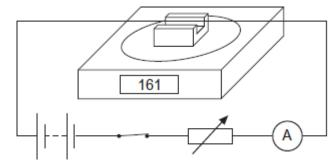
**Q3.**A capacitor of capacitance 10  $\mu$ F is charged through a resistor R to a potential difference (pd) of 20 V using the circuit shown.



When the capacitor is fully charged which one of the following statements is incorrect?

- **A** The energy stored by the capacitor is 2 mJ.
- **B** The total energy taken from the battery during the charging process is 2 mJ.
- **C** The pd across the capacitor is 20 V.
- **D** The pd across the resistor is 0 V.

Q4. The diagram shows a rigidly-clamped straight horizontal current-carrying wire held mid-way between the poles of a magnet on a top-pan balance. The wire is perpendicular to the magnetic field direction.



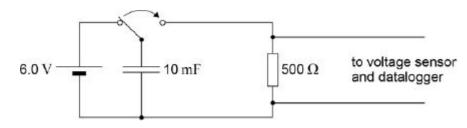
The balance, which was zeroed before the switch was closed, read 161 g after the switch was closed. When the current is reversed and doubled, what would be the new reading on the balance?

- A -322 g
- **В** –161 g
- C zero
- **D** 322 g

Q5. Which of the following statements about a parallel plate capacitor is incorrect?	?

Α	The capacitance of the capacitor is the amount of charge stored by the capacitor when the pd across the plates is 1 V.	0
В	A uniform electric field exists between the plates of the capacitor.	0
С	The charge stored on the capacitor is inversely proportional to the pd across the plates.	0
D	The energy stored when the capacitor is fully charged is proportional to the square of the pd across the plates.	0

**Q6.** A voltage sensor and a datalogger are used to record the discharge of a 10 mF capacitor in series with a 500  $\Omega$  resistor from an initial pd of 6.0 V. The datalogger is capable of recording 1000 readings in 10 s.



After a time equal to the time constant of the discharge circuit, which one of the rows gives the pd and the number of readings made?

	Potential difference / V	Number of readings	
Α	2.2	50	0
В	3.8	50	0
с	3.8	500	0
D	2.2	500	0

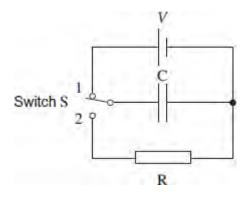
(Total 1 mark)

Q7.Initially a charged capacitor stores 1600  $\mu$ J of energy. When the pd across it decreases by 2.0 V, the energy stored by it becomes 400  $\mu$ J.

What is the capacitance of this capacitor?

- **Α** 100 μF
- **Β** 200 μF
- **C** 400 μF
- **D** 600 μF

**Q8.**Switch S in the circuit is held in position 1, so that the capacitor C becomes fully charged to a pd V and stores energy E.



The switch is then moved quickly to position 2, allowing C to discharge through the fixed resistor R. It takes 36 ms for the pd across C to fall to  $\frac{V}{2}$ . What period of time must elapse, after the switch has moved to position 2, before the energy stored by C has fallen to  $\frac{E}{16}$ ?

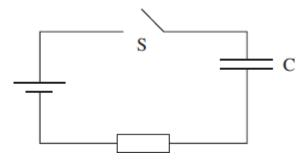
- **A** 51 ms
- **B** 72 ms
- **C** 432 ms
- **D** 576 ms

(Total 1 mark)

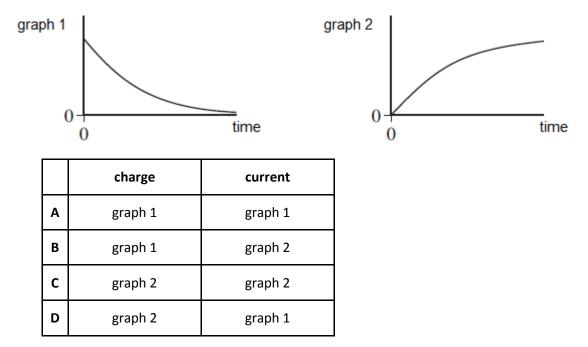
**Q9.**A nuclear fusion device is required to deliver at least 1 MJ of energy using capacitors. If the largest workable potential difference is 10 kV, what is the minimum capacitance of the capacitors that should be used?

- **A** 0.01 F
- **B** 0.02 F
- **C** 2 F
- **D** 100 F

**Q10.**In the circuit shown the capacitor C charges when switch S is closed.



Which line, **A** to **D**, in the table gives a correct pair of graphs showing how the charge on the capacitor and the current in the circuit change with time after S is closed?



### Q11. The voltage across a capacitor falls from 10 V to 5 V in 48 ms as it discharge

through a resistor. What is the time constant of the circuit?

- A 24 ms
- B 33 ms
- C 69 ms
- D 96 ms

(Total 1 mark)

Q12.An initially uncharged capacitor of capacitance 20 μF is charged by a constant current of 80 μA. Which line, A to D, in the table gives the potential difference across, and the energy stored in, the capacitor after 50 s?

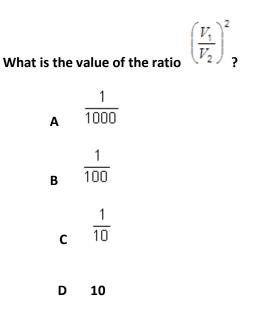
	potential difference / V	energy stored / J
Α	<b>4.0</b> × 10 <sup>-3</sup>	$2.0 \times 10^{-3}$
в	<b>4.0</b> × <b>10</b> <sup>−3</sup>	$4.0 \times 10^{-1}$
с	<b>2.</b> 0 × 10 <sup>2</sup>	2.0 × 10 <sup>-3</sup>
D	<b>2.</b> $0 \times 10^{2}$	$4.0\times10^{-1}$

Q13.Which one of the following statements about a parallel plate capacitor is incorrect?

- A The capacitance of the capacitor is the amount of charge stored by the capacitor when the pd across the plates is 1V.
- B A uniform electric field exists between the plates of the capacitor.
- C The charge stored on the capacitor is inversely proportional to the pd across the plates.
- D The energy stored when the capacitor is fully charged is proportional to the square of the pd across the plates.

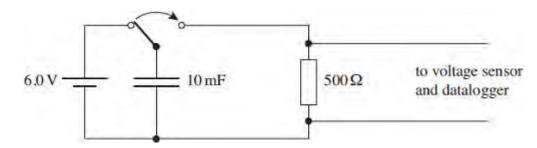
(Total 1 mark)

Q14. A 1000  $\mu$ F capacitor and a 10  $\mu$ F capacitor are charged so that they store the same energy. The pd across the 1000  $\mu$ F capacitor is V<sub>1</sub> and the pd across the other capacitor is V<sub>2</sub>.



Q15. A voltage sensor and a datalogger are used to record the discharge of a 10 mF capacitor in series with a 500 Ω resistor from an initial pd of 6.0 V. The datalogger

is capable of recording 1000 readings in 10 s. Which line, A to D, in the table gives the pd and the number of readings made after a time equal to the time constant of the discharge circuit?



	potential difference/V	number of readings
Α	2.2	50
в	3.8	50
с	3.8	500
D	2.2	500

(Total 1 mark)

Q16. When a 220  $\mu$ F capacitor is discharged through a resistor R, the capacitor pd decreases from 6.0 V to 1.5 V in 92 s.

What is the resistance of R?

- A 210 kΩ
- B 300 kΩ
- C 420 kΩ
- D 440 kΩ

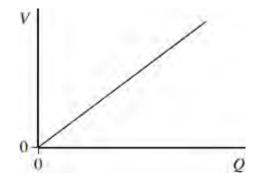
Q17. A capacitor stores a charge of 600 μC when charged to a potential difference (pd) of 6.0 V. What will be the pd across the plates if the charge stored increases by

50%?

- A 3.0 V
- B 4.5 V
- C 9.0 V
- D 12.0 V

(Total 1 mark)

Q18. The graph shows the results of an experiment which was carried out to investigate the relationship between the charge *Q* stored by a capacitor and the pd *V* across it.



Which one of the following statements is not correct?

- A The energy stored can be calculated by finding the area under the line.
- B If a capacitor of smaller capacitance had been used the gradient of the graph would be steeper.
- C If *Q* were doubled, the energy stored would be quadrupled.
- **D** The gradient of the graph is equal to the capacitance of the capacitor.

# Q19. A 10 μF capacitor is fully charged to a pd of 3.0 kV. The energy stored in the capacitor can be used to lift a load of 5.0 kg through a vertical height *h*.

What is the approximate value of *h*?

- A 0.03 mm
- B 0.9 mm
- C 0.3 m
- D 0.9 m

(Total 1 mark)

Q20. A 400 μF capacitor is charged so that the voltage across its plates rises at a constant rate from 0 V to 4.0 V in 20 s. What current is being used to charge the capacitor?

- Α 5 μΑ
- Β 20 μΑ
- C 40 μA
- D 80 μA

Q21.	A capacitor of capacitance C stores an amount of energy E when the pd across it is V. Which
line, A to	D, in the table gives the correct stored energy and pd when the charge is increased by 50%?

	energy	pd
Α	1.5 <i>E</i>	1.5 V
В	1.5 <i>E</i>	2.25 V
С	2.25 E	1.5 V
D	2.25 E	2.25 V

(Total 1 mark)

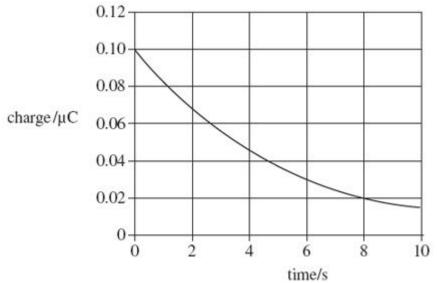
Q22. A capacitor of capacitance *C* discharges through a resistor of resistance *R*.

Which one of the following statements is not true?

- A The time constant will decrease if *C* is increased.
- B The time constant will increase if *R* is increased.
- C After charging to the same voltage, the initial discharge

current will increase if *R* is decreased.

D After charging to the same voltage, the initial discharge current will be unaffected if *C* is increased.



# Q23. The graph shows how the charge on a capacitor varies with time as it is

discharged through a resistor.

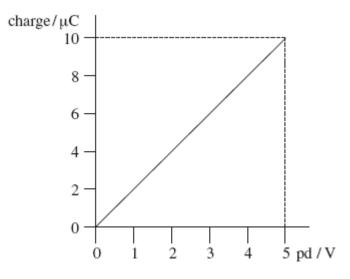
What is the time constant for the circuit?

- A 3.0 s
- B 4.0 s
- C 5.0 s

D 8.0 s

### Q24. The graph shows how the charge stored by a capacitor varies with the pd

### applied across it.



Which line, A to D, in the table gives the capacitance and the energy stored when the potential difference is 5.0 V?

	capacitance/µF	energy stored/µJ
А	2.0	25
В	2.0	50
С	10.0	25
D	10.0	50

Q25. A 10 mF capacitor is charged to 10 V and then discharged completely through a small motor. During the process, the motor lifts a weight of mass 0.10 kg. If 10% of the energy stored in the capacitor is used to lift the weight, through what approximate height will the weight be lifted?

- A 0.05 m
- B 0.10 m
- C 0.50 m
- D 1.00 m

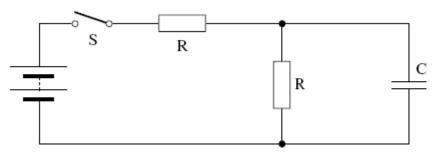
(Total 1 mark)

Q26. A 1  $\mu$ F capacitor is charged using a constant current of 10  $\mu$ A for 20 s. What is the energy finally stored by the capacitor?

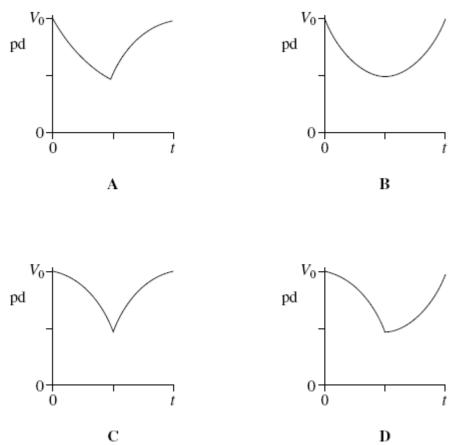
- A 2 × 10<sup>-3</sup> J
- B 2 × 10<sup>-2</sup> J
- C 4 × 10<sup>-2</sup> J
- D 4 × 10<sup>-1</sup> J

- Q27. A 2.0 mF capacitor, used as the backup for a memory unit, has a potential difference of 5.0 V across it when fully charged. The capacitor is required to supply a constant current of 1.0 μA and can be used until the potential difference across it falls by 10%. How long can the capacitor be used for before it must be recharged?
- A 10 s
- B 100 s
- C 200 s
- D 1000 s

Q28. When switch S in the circuit is closed, the capacitor C is charged by the battery to a pd  $V_0$ . The switch is then opened until the capacitor pd decreases to 0.5  $V_0$ , at which time S is closed again. The capacitor then charges back to  $V_0$ .



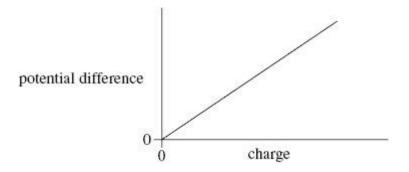
Which graph best shows how the pd across the capacitor varies with time, t, after S is opened?



(Total 1 mark)

	Q29.	When a capacitor discharges through a resistor it loses 50% of its charge in
	10 s. What is t	the time constant of the capacitor-resistor circuit?
Α	0.5 s	
В	5 s	
С	14 s	
D	17 s	(Total 1 mark)

Q30. The graph shows how the potential difference across a capacitor varies with the charge stored by it.



Which one of the following statements is correct?

- A The gradient of the line equals the capacitance of the capacitor.
- B The gradient of the line equals the energy stored by the capacitor.
- C The reciprocal of the gradient equals the energy stored by the capacitor.
- D The reciprocal of the gradient equals the capacitance of the capacitor.

- Q31. An initially uncharged capacitor of capacitance 10 μF is charged by a constant current of 200 μA. After what time will the potential difference across the capacitor be 2000 V?
  A 50 s
  B 100 s
  C 200 s
  - D 400 s

(Total 1 mark)

Q32. A 1000  $\mu$ F capacitor, X, and a 100  $\mu$ F capacitor, Y, are charged to the same potential difference.Which row, A to D, in the table gives correct ratios of charge stored and energy stored by the capacitors?

	charge storedby X charge storedby Y	energy stored by X energy stored by Y
Α	1	1
В	1	10
С	10	1
D	10	10